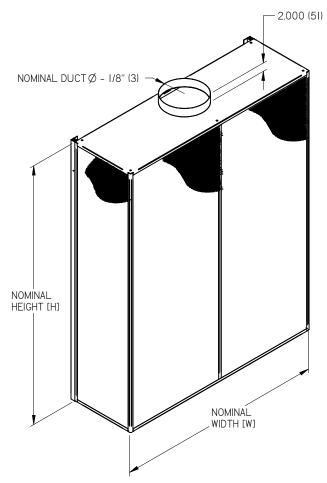


DFE - DISPLACEMENT FLOW EXPOSED DIFFUSER



DIFFUSER MATERIAL

- PERFORATED PANELS 16 GA STEEL
- SOLID PANELS 20 GA STEEL
- FRAME EXTRUDED ALUMINUM

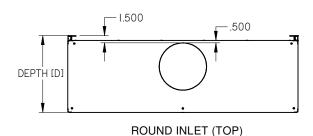
SIZE

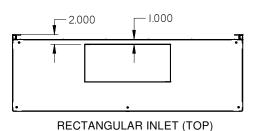
WIDTH AND HEIGHT (W x H):

- MINIMUM SIZE: 24" x 24" (610 x 610)
- MAXIMUM SIZE: 48" x 60" (1219 x 1524) or 60" x 48" (1524 x 1219) DEPTH, D:
- 13" (330) TO 18" (457)

NOTES:

- WIDTHS (W) EQUAL TO OR GREATER THAN 36" (915) WILL HAVE A CENTER MULLION
- ALL UNITS COME WITH INTERNAL BAFFLE





AIR PATTERN

- ☐ ONE-WAY (1W)
- ☐ THREE-WAY (3W)

INLET LOCATION

☐ TOP (T)

☐ REAR (R)

- **INLET SIZES** ☐ 10" (254) ROUND
- ☐ 12" (305) ROUND
- ☐ 14" (356) ROUND
- \square 14" $\stackrel{.}{x}$ 6" (356 x 152) RECTANGULAR
- ☐ 16" x 8" (406 x 203) RECTANGULAR☐ 18" x 8" (457 x 203) RECTANGULAR☐
- ☐ 20" x 10" (508 x 254) RECTANGULAR
- ☐ 24" x 8" (610 x 203) RECTANGULAR

PROTECTIVE FILM (PF)

☐ PROTECTIVE FILM ON FACE AND INLET

ACCESSORIES

- ☐ BASE COVER SEE SUBMITTAL 270073
- ☐ DUCT COVER SEE SUBMITTAL 270073

FINISH

- ☐ B12 STANDARD WHITE
- ☐ B11 PURE WHITE
- ☐ B15 GREY
- ☐ B17 BLACK
- ☐ PC12 PRIME COAT
- ☐ B25 CUSTOM MATCHED COLOR
- ☐ SPECIAL FINISH

ALL METRIC DIMENSIONS () ARE SOFT CONVERTED. IMPERIAL DIMENSIONS ARE CONVERTED TO METRIC AND ROUNDED TO THE NEAREST MILLIMETER.

PROJECT:			Price	
ENGINEER:		NS	DFE EXPOSED DISPLACEMENT	
CUSTOMER:		270072	DIFFUSER	
SUBMITTAL DATE:	SPEC. SYMBOL:	2018/06/25		

DFE-1-X